UNITED STATES SECURITIES AND EXCHANGE COMMISSION

WASHINGTON, D.C. 20549

FORM 6-K

REPORT OF FOREIGN PRIVATE ISSUER PURSUANT TO RULE 13A-16 OR 15D-16 UNDER THE SECURITIES EXCHANGE ACT OF 1934

For the month of January 2024 Commission File Number: 001-40010

Pharvaris N.V.

(Translation of registrant's name into English)

Emmy Noetherweg 2 2333 BK Leiden The Netherlands (Address of principal executive office)

Indicate by check mark whether the registrant files or will file annual reports under cover of Form 20-F or Form 40-F. Form 20-F I Form 40-F I

Indicate by check mark if the registrant is submitting the Form 6-K in paper as permitted by Regulation S-T Rule 101(b)(1):

Note: Regulation S-T Rule 101(b)(1) only permits the submission in paper of a Form 6-K if submitted solely to provide an attached annual report to security holders.

Indicate by check mark if the registrant is submitting the Form 6-K in paper as permitted by Regulation S-T Rule 101(b)(7):

Note: Regulation S-T Rule 101(b)(7) only permits the submission in paper of a Form 6-K if submitted to furnish a report or other document that the registrant foreign private issuer must furnish and make public under the laws of the jurisdiction in which the registrant is incorporated, domiciled or legally organized (the registrant's "home country"), or under the rules of the home country exchange on which the registrant's securities are traded, as long as the report or other document is not a press release, is not required to be and has not been distributed to the registrant's security holders, and, if discussing a material event, has already been the subject of a Form 6-K submission or other Commission filing on EDGAR.

PHARVARIS N.V.

On January 22, 2024, Pharvaris N.V. (the "Company") issued a press release. The press release is attached as Exhibit 99.1 hereto and is incorporated by reference herein. Also on January 22, 2024, the Company made available a corporate presentation on its website. A copy of the corporate presentation is attached hereto as Exhibit 99.2.

Exhibit 99.1 to this Report on Form 6-K shall be deemed to be incorporated by reference into the registration statements on Form F-3 (Registration Number 333-263198 and 333-273757) and Form S-8 (Registration Number 333-252897). Exhibit 99.2 to this Report on Form 6-K shall not be deemed "filed" for purposes of Section 18 of the Securities Exchange Act of 1934, as amended (the "Exchange Act") or otherwise subject to the liabilities of that section, nor shall it be deemed incorporated by reference in any filing under the Securities Act of 1933, as amended or the Exchange Act.

SIGNATURES

Pursuant to the requirements of the Securities Exchange Act of 1934, the registrant has duly caused this report to be signed on its behalf by the undersigned, thereunto duly authorized.

By:

PHARVARIS N.V.

Date: January 22, 2024

/s/ Berndt Modig Name: Berndt Modig Chief Executive Officer Title:

EXHIBIT INDEX

Exhibit	
No.	Description
<u>99.1</u>	Press release, dated January 22, 2024.
<u>99.2</u>	Corporate Presentation, dated January 22, 2024.



Pharvaris Announces FDA Lifting of the Clinical Hold of Deucrictibant for the Prophylactic Treatment of HAE Attacks

Zug, Switzerland, January 22, 2024 – Pharvaris (Nasdaq: PHVS), a clinical-stage company developing novel, oral bradykinin B2 receptor antagonists to treat and prevent hereditary angioedema (HAE) attacks, today announced the U.S. Food and Drug Administration (FDA) has lifted the clinical hold on the Investigational New Drug (IND) application for deucrictibant for the prophylactic treatment of HAE attacks following review of data from a 26-week rodent toxicology study.

"The lift of the clinical hold in the U.S. enables us to progress the global development of deucrictibant for long-term prophylaxis, including resuming the openlabel portion of CHAPTER-1, our Phase 2 proof-of-concept study of deucrictibant for the prevention of HAE attacks, in the U.S.," said Berndt Modig, Chief Executive Officer of Pharvaris. "We are pleased to have worked collaboratively with the FDA to address the requests of the agency with the submission of additional nonclinical data, and we appreciate the agency's comments and recommendations regarding study conduct. We will request an End-of-Phase 2 meeting with the FDA to align on key elements of CHAPTER-3, the anticipated global Phase 3 study of deucrictibant extended-release tablets (PHVS719) for the prophylactic treatment of HAE attacks."

In August 2022, the FDA placed clinical studies of deucrictibant, including CHAPTER-1, on hold. Pharvaris notified ex-U.S. country-specific regulatory authorities of the clinical hold in the U.S., and the regulatory status of deucrictibant outside the U.S. was not affected. In June 2023, Pharvaris announced the FDA's removal of the clinical hold of deucrictibant for the on-demand treatment of HAE in the U.S. following FDA review of data from a preplanned interim analysis of a 26-week rodent toxicology study. In December 2023, Pharvaris announced positive top-line clinical data from the Phase 2 CHAPTER-1 study of deucrictibant for the prophylactic treatment of HAE attacks.

About Deucrictibant

Deucrictibant is a potent, selective, and orally available antagonist of the bradykinin B2 receptor. By inhibiting bradykinin signaling through the bradykinin B2 receptor, deucrictibant has the potential to treat the clinical signs of an HAE attack and to prevent the occurrence of attacks. Based on its chemical properties, Pharvaris is developing two formulations of deucrictibant for oral administration; a capsule to enable rapid onset of activity for acute treatment, and an extended-release tablet to enable sustained absorption and efficacy in prophylactic treatment.

About Pharvaris

Building on its deep-seated roots in HAE, Pharvaris is a clinical-stage company developing novel, oral bradykinin B2 receptor antagonists to treat and prevent HAE attacks. By directly pursuing this clinically proven therapeutic target with novel small molecules, the Pharvaris team aspires to offer people with all sub-types of HAE efficacious, safe, and easy-to-administer alternatives to treat attacks, both on-demand and prophylactically. The company brings together the best talent in the industry with deep expertise in rare diseases and HAE. For more information, visit https://pharvaris.com/.

Forward-Looking Statements

This press release contains certain forward-looking statements that involve substantial risks and uncertainties. All statements contained in this press release that do not relate to matters of historical fact should be considered forward-looking statements, including, without limitation, statements relating to our future plans, studies and trials, and any statements containing the words "believe," "anticipate," "expect," "estimate," "may," "could," "would," "would," "will," "intend" and similar expressions. These forward-looking statements are based on management's current expectations, are neither promises nor guarantees, and involve known and unknown risks, uncertainties and other important factors that may cause Pharvaris' actual results, performance or achievements to be materially different from its expectations expressed or implied by the forward-looking statements. Such risks include but are not limited to the following: uncertainty in the outcome of our interactions with regulatory authorities, including the FDA; the expected timing, progress, or success of our clinical development programs, especially for deucrictibant immediate-release capsules (PHVS416) and deucrictibant extended-release tablets (PHVS719), which are in mid-stage global clinical trials; risks arising from epidemic diseases, such as the COVID-19 pandemic, which may adversely impact our business, nonclinical studies, and clinical trials; the outcome and timing of regulatory approvals; the value of our ordinary shares; the timing, costs and other limitations involved in obtaining regulatory approval for our product candidates, or any other product candidate that we may develop in the future; our ability to establish commercial capabilities or enter into agreements with third parties to market, sell, and distribute our product candidates; our ability to compete in the pharmaceutical industry, including with respect to existing therapies, emerging potentially competitive therapies and with competitive generic products; our ability to market, commercialize and achieve market acceptance for our product candidates; our ability to raise capital when needed and on acceptable terms; regulatory developments in the United States, the European Union and other jurisdictions; our ability to protect our intellectual property and know-how and operate our business without infringing the intellectual property rights or regulatory exclusivity of others; our ability to manage negative consequences from changes in applicable laws and regulations, including tax laws, our ability to successfully remediate the material weaknesses in our internal control over financial

reporting and to maintain an effective system of internal control over financial reporting; changes and uncertainty in general market, political and economic conditions, including as a result of inflation and the current conflict between Russia and Ukraine and the Hamas attack against Israel and the ensuing war; and the other factors described under the headings "Cautionary Statement Regarding Forward-Looking Statements" and "Item 3. Key Information—D. Risk Factors" in our Annual Report on Form 20-F and other periodic filings with the U.S. Securities and Exchange Commission. These and other important factors could cause actual results to differ materially from those indicated by the forward-looking statements made in this press release. Any such forward-looking statements represent management's estimates as of the date of this press release. New risks and uncertainties may emerge from time to time, and it is not possible to predict all risks and uncertainties. While Pharvaris may elect to update such forward-looking statements at some point in the future, Pharvaris disclaims any obligation to do so, even if subsequent events cause its views to change. These forward-looking statements should not be relied upon as representing Pharvaris' views as of any date subsequent to the date of this press release.

Contact

Maggie Beller Executive Director, Head of External and Internal Communications maggie.beller@pharvaris.com

PHARVARIS

Corporate Presentation

January 2024

©2024

Pioneering science for patient choice



Disclaimer

This Presentation contains certain "forward-looking statements" within the meaning of the federal securities laws that involve substantial risks and uncertainties. All statements contained in this Presentation that do not relate to matters of historical fact should be considered forward-looking statements including, without limitation, statements containing the words "believe," "anticipate," "expect," "estimate," "may," "could," "should," "would," "will," "intend" and similar expressions. We have based these forward-looking statements largely on our current expectations and projections about future events and trends that we believe may affect our financial condition, results of operations, business strategy and financial needs. Such forwardlooking statements involve unknown risks, uncertainties and other factors which may cause our actual results, financial condition, performance or achievements, or industry results, to be materially different from any future results, performance or achievements expressed or implied by such forward-looking statements. Factors that might cause such a difference include, but are not limited to, uncertainty in the outcome of our interactions with regulatory authorities, including the FDA, the expected timing, progress, or success of our clinical development programs especially for PHVS416 and PHVS719 which are in mid-stage clinical trials, our ability to replicate the efficacy and safety demonstrated in the CHAPTER-1 Phase 2 study in ongoing and future nonclinical studies and clinical trials, risks associated with the COVID-19 pandemic which may adversely impact our business, nonclinical studies, and clinical trials, the outcome and timing of regulatory approvals, the value of our ordinary shares, the timing, costs and other limitations involved in obtaining regulatory approval for our product candidates, deucrictibant immediate-release capsules (PHVS416) and deucrictibant extended-release tablets (PHVS719), or any other product candidate that we may develop in the future, our ability to establish commercial capabilities or enter into agreements with third parties to market, sell, and distribute our product candidates, our ability to compete in the pharmaceutical industry. including with respect to existing therapies, emerging potentially competitive therapies and with competitive generic products, and with competitive generic products, our ability to market, commercialize and achieve market acceptance for our product candidates, our ability to raise capital when needed and on acceptable terms, regulatory developments in the United States, the European Union and other jurisdictions, our ability to protect our intellectual property and know-how and operate our business without infringing the intellectual property rights or regulatory exclusivity of others, our ability to manage negative consequences from changes in applicable laws and regulations, including tax laws, our ability to successfully remediate the material weaknesses in our internal control over financial reporting and to maintain an effective system of internal control over financial reporting, changes in general market, political and economic conditions, including as a result of the current conflict between Russia and Ukraine, the Israel-Hamas war, and the other factors described under the headings "Cautionary Statement Regarding Forward-Looking Statements" and "Item 3. Key Information--D. Risk Factors" in our Annual Report on Form 20-F and other periodic filings with the Securities and Exchange Commission. New risks and uncertainties may emerge from time to time, and it is not possible to predict all risks and uncertainties. We undertake no obligation to publicly update any forward-looking statements, whether as a result of new information, future events or otherwise, except as required by law.

This presentation includes data for an investigational product not yet approved by regulatory authorities. Certain information contained in this Presentation relates to or is based on studies, publications, surveys and other data obtained from third-party sources and the Company's own internal estimates and research. While the Company believes these third-party sources to be reliable as of the date of this presentation, it has not independently verified, and makes no representation as to the adequacy, fairness, accuracy or completeness of, any information obtained from third-party sources. In addition, all of the market data included in this Presentation involves a number of assumptions and limitations, and there can be no guarantee as to the accuracy or reliability of such assumptions. Finally, while we believe our own internal research is reliable, such research has not been verified by any independent **PH Sources**

Focused on unmet need in the treatment of hereditary angioedema (HAE) and other bradykinin-mediated diseases

Competitive product profile

- Deep expertise in bradykinin/B2 receptor biology and chemistry
- Orally available, small molecule targeting the validated bradykinin B2 receptor pathway
- Positive top-line Phase 2 data in HAE:
 - RAPIDe-1 study for on-demand treatment meets all primary and key secondary endpoints
 - RAPIDe-3 Phase 3 study to initiate within 1H24
 - CHAPTER-1 study in prophylaxis meets primary endpoint and showed clinically meaningful improvements for secondary endpoints
 - Preparing for initiation of CHAPTER-3 Phase 3 study



Large market opportunity

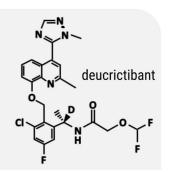
- Large global HAE market:
 \$2 billion with predicted 15% CAGR
- Potential portfolio expansion into other BK-mediated angioedema and diseases through B2-receptor pathway expertise

Strong fundamentals

- World-wide operations: the Netherlands, U.S., and Switzerland (headquarters)
- Strong financial position, cash runway at least two years:
 - €390M cash as of Dec 31, 2023
- Experienced management team with successful track record in HAE drug design and development
- Strong IP on novel lead and backup series
 - Primary CoM granted in multiple territories, initial term to 2038
- FDA orphan drug designation

Deucrictibant: A novel, orally bioavailable bradykinin B2 receptor antagonist for bradykinin-mediated angioedema

- Entering late-stage development for hereditary angioedema
- Potent inhibition of the bradykinin B2 receptor to compete with bradykinin, the ultimate driver of swelling attacks
- Results from Phase 1 and Phase 2 studies demonstrate rapid absorption, exposure, efficacy in treating and preventing HAE attacks, and good tolerability



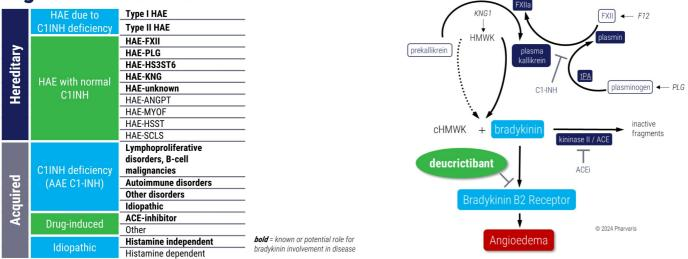
Dose and exposure threshold predicted from human surrogate endpoint for both on-demand and prophylaxis

We aspire to develop **novel**, **oral alternatives** that **improve** the **standard of care** for people living with HAE and other bradykinin-mediated diseases

Source: Lesage et al, Frontiers in Pharmacology 2020, doi: 10.3389/fphar.2020.00916; Lesage et al, Int. Immunopharmacology 2022, doi.org/10.1016/j.intimp.2022.108523; https://ir.pharvaris.com/st 6000-490b-932b-d305e1f3ca1b; https://ir.pharvaris.com/static-files/81a9499d-0769-4b89-8ecd-8ace5ca521d3; https://ir.pharvaris.com/static-files/33217945-6893-4f49-8a93-c80ea6fb2a31; https://doi.org/10.1016/i.jaci.2019.12.094

PHARVARIS

Excess levels of bradykinin lead to swelling characteristic of angioedema attacks



Source: Busse 2020 J Allergy Clin Immunol Pract; Bork et al 2021 J Allergy Clin Immunol; Zanichelli et al 2012 Allergy; Longhurst et al 2016 Clin. Exp. Immunol.; Otani, Banerji 2017 Immunol. Allergy Clin. N. Am.; Bova et al 2018 Int. Arch. Allergy Immunol.; Petersen, "Prophylaxis of angioedema attacks due to acquired C1-Inhibitor deficiency with PHA121, a novel oral bradykinin B2 receptor antagonist" C1-Inhibitor Workshop 2023 (https://2023.haenetworkshop.hu/orogram/index.php. https://www.linkedin.com/feed/update/umiliactivity.7060638305842778112/); Shi et al 2021 Clin Immunol. 230 (doi.org/10.1016/j.clim.2021.108819)

5

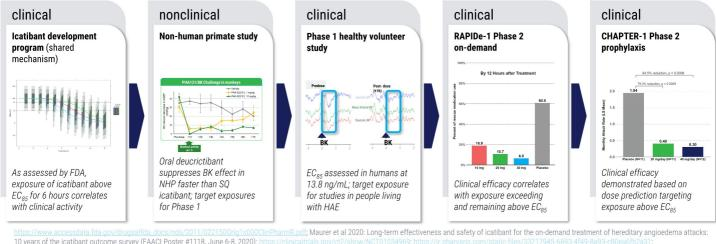
Notes: HMWK: high-molecular-weight kininogen; cHMWK: cleaved high-molecular-weight kininogen; FXII(a): Factor XII(a): ACE(i): angiotensin-converting enzyme (inhibitor); tPA: tissue plasminogen activator; KNG1: gene encoding HMWK; PLG: gene encoding plasminogen; FXII: gene encoding FXII; ANGPT: gene encoding angiopoietin; MYOF: gene encoding myoferlin; HSST: gene encoding heparan sulfate sulfotransferase; SCLS: systemic capillary leak syndrome

PHARVARIS

©2024

Clinical dosing is guided by prediction from a validated *in vivo* surrogate-marker model, the bradykinin challenge

Bradykinin, injected *IV* in healthy volunteers, induces a transient, limited change in cardiac parameters (heart rate \uparrow , blood pressure \downarrow) which can be blocked by pre-injection of a bradykinin B2 receptor antagonist (*e.g.*, icatibant or deucrictibant)

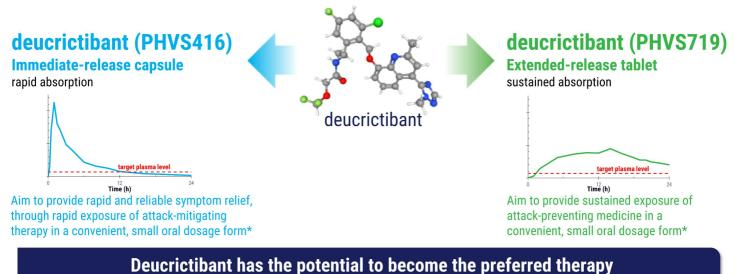


10 years of the icatibant outcome survey (EAACI Poster #1118, June 6-8, 2020): https://clinicaltrials.gov/ct2/show/NCT01034969; https://in.pharvaris.com/static-files/33217945-6893-4f49-8a93-c80ea6fb2a31; https://doi.org/10.1016/i.jaci.2019.12.094; BK: bradykinin; NHP: non-human primates; SQ: sub-cutaneous; EC₈₅: effective concentration achieving 85% inhibition of bradykinin effect

6

PHARVARIS

Our strategy: Manage HAE with two oral products that utilize the same active ingredient for on-demand and prophylactic treatment



Deucrictibant has the potential to become the preferred therap for people living with HAE to manage their condition

*Aspirational; to be confirmed with clinical da

PHARVARIS

Wholly-owned pipeline focused on bradykinin B2 receptor mechanism



8

PHARVARIS

©2024

Regulatory update

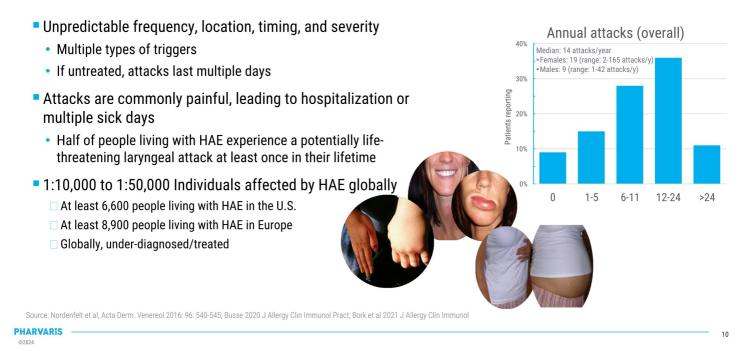
U.S. clinical hold

- In August 2022, the U.S. Food & Drug Administration (FDA) placed a hold on clinical trials of deucrictibant in the U.S. based on its review of nonclinical data
- In June 2023, the FDA removed the clinical hold on on-demand trials based on interim results from a 26-week rodent toxicology study
- In January 2024, the FDA removed the clinical hold on prophylactic trials following review of complete results from the 26-week rodent toxicology study

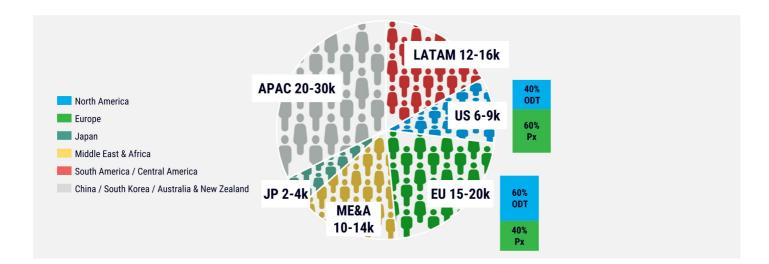
Trial status

- On-demand treatment of HAE attacks
 - Eligible participants may join RAPIDe-2, a long-term extension study
 - RAPIDe-3 global Phase 3 study of deucrictibant immediate-release capsules initiating 1H24 following an end-of-Phase 2 meeting with the FDA to align on key elements
- Prophylactic treatment of HAE attacks
 - Eligible participants may join CHAPTER-1, a longterm extension study
 - Initiating global regulatory alignment on Phase 3 prophylactic study design

HAE: A rare, life-long genetic condition with significant burden from unpredictable, debilitating, and potentially lethal attacks of swelling



Significant global unmet need affecting potentially up to 100,000 people living with HAE



Source: Proprietary company research 2022; Maurer et al. Consensus on diagnosis and management of Hereditary Angioedema in the Middle East: A Delphi initiative. World Allergy Organization Journal (2023);16:1-2; Zuraw et al. NEJM 2008;359:1027-1036; HAEi (haei.org), The State of Management of HAE in Latin America (2015); https://haei.org/potentially-28000-hae-patients-in-china; Ann Allergy Asthma Immunol 2015:114(6), 492-498; Allergol Int. (2020) Nov 6;S1323-8930(20)30135-0

PHARVARIS ©2024

People living with HAE actively switch products, seeking improvement in efficacy, safety/tolerability, and convenience



Efficacy is a prime concern ...

... but **safety and tolerability** drive exploration of alternatives ...



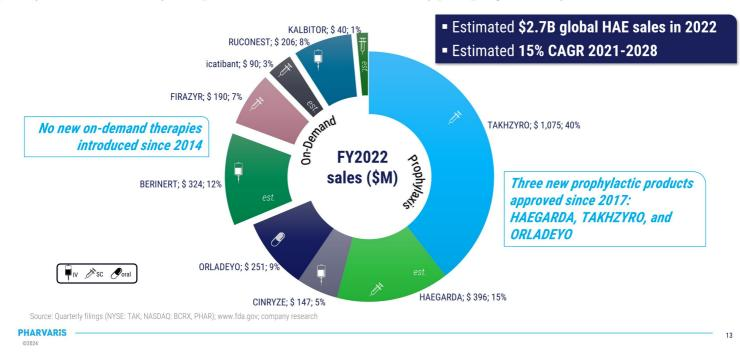
... while **convenience** has become a key driver for overall preference

People living with HAE should not have to compromise

Source: Proprietary company research 2022

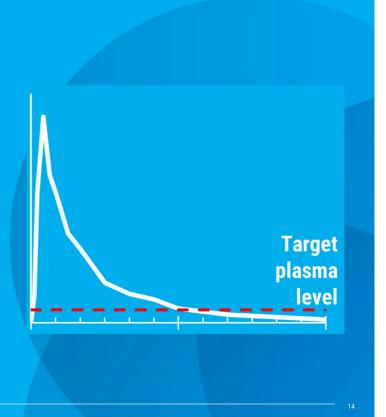
PHARVARIS -

People living with HAE use approved therapeutics for treatment ('on demand') or prevention of attacks ('prophylaxis')



On-Demand

Deucrictibant immediate-release capsules (PHVS416)



PHARVARIS

Only injectable options: Significant unmet need in the on-demand treatment of HAE attacks







Treatment today means **painful** injections ...

... and often one dose does not suffice ...

... while finding a place to administer the drug causes an **extra burden**

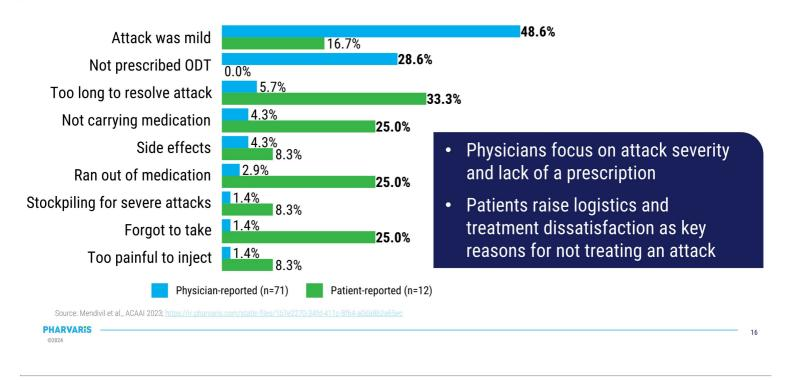
15

As a result, people living with HAE often delay or even avoid therapy against clinical guideline recommendations

Source: Proprietary Pharvaris research, 2022 (representative sample of patients, n = 103, and doctors, n = 100)

PHARVARIS ©2024

Not all attacks are treated: Physicians and patients report reasons for not treating most recent attack



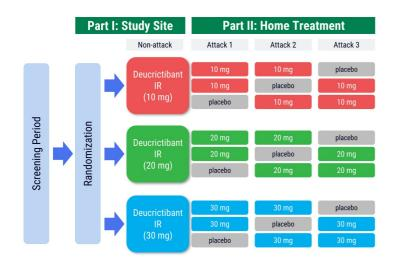
People living with HAE are hoping for better on-demand therapies that offer rapid symptom relief with one single, oral dose



Source: Proprietary Pharvaris research, 2022 (representative sample of patients, n = 103, and doctors, n = 100)

PHARVAR'S

HAE RAPIDe-1 study: Phase 2 study of on-demand treatment of angioedema attacks in patients with HAE-1/2



- Primary objective: to evaluate angioedema symptom relief within four hours in acute attacks of patients with HAE-1/2
- **Study design:** Placebo-controlled, three dose levels
 - Part I: patients randomized and received a single dose of deucrictibant in clinic for PK and safety assessment
 - Part II: patients treated three attacks with two deucrictibant vs. one placebo
 - Before an attack was treated, one of the VAS-3 elements had to be at least hit a score of 30 and it had to be qualified by the clinician

18

 74 HAE patients enrolled from ~30 sites in US, Canada, Europe, Israel, and UK

Source: www.hae-rapide.com; https://clinicaltrials.gov/ct2/show/NCT04618211; https://hae-rapide.us/; https://www.clinicaltrialsregister.eu/ctr-search/search/guery=2020-003445-11
PHARVARIS
exercise and the second second

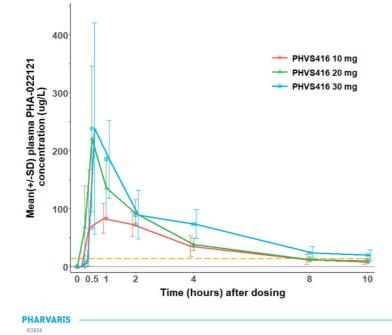
Positive top-line Phase 2 data from RAPIDe-1 study of PHVS416 for the on-demand treatment of HAE attacks

- A total of 74 patients from 13 countries were enrolled to the study, 62 of them had 147 attacks that were treated with blinded study drug and included in efficacy evaluation
- The primary endpoint and all key secondary endpoints were met
- Deucrictibant IR showed rapid onset of action, symptom relief, and resolution of HAE attacks
- Deucrictibant IR substantially reduced the use of rescue medications
- Deucrictibant IR was well tolerated at all dose levels
 - There were no treatment-related SAEs, no treatment-related AEs of severe severity, and no AEs leading to treatment discontinuation

19

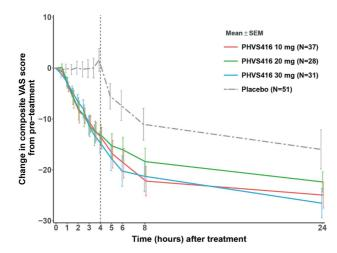
Consistent outcomes observed across all endpoints and types of measurements

PK analysis in HAE patients confirmed rapid absorption on oral dosing, consistent with Phase 1 healthy volunteer studies



- Rapid absorption with mean plasma levels exceeding EC₈₅ (13.8 ng/mL) within 30 min
- Mean plasma levels maintained >EC₈₅ for approximately
 - 8 h at 10 mg or 20 mg
 - >10 h at 30 mg dose
- EC₈₅ levels established using bradykinin challenge, a human surrogate endpoint study in healthy volunteers

Primary endpoint: Deucrictibant IR significantly reduced attack symptoms by VAS-3 at 4h



Difference from placebo in change from pre-treatment to 4 h post-treatment, least-squares mean (95% CI)

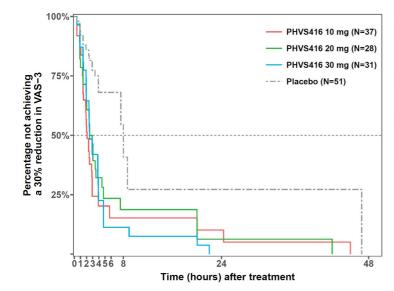
PHVS416 10 mg	-16.75 (-21.52, -11.97)	p < 0.0001 ⁺
PHVS416 20 mg	-15.02 (-20.22, -9.81)	p < 0.0001
PHVS416 30 mg	-16.28 (-21.27, -11.29)	p < 0.0001
Combined PHVS416	-16.08 (-19.87, -12.29)	

Median VAS-3 at pre-treatment ranges from 24.33-27.00 across different dose levels

tNominal p-value; VAS assessed every 30 minutes up to 4 hours post-treatment, then at 5, 6, 8, 24, 48 hours; N = The number of attacks in the mITT Analysis Set. Attacks in mITT Analysis Set refer to attacks treated with blinded study drug that had non-missing VAS result at pre-treatment and at least one non-missing VAS result post-treatment. VAS-3 = electronically captured, numerically assisted visual analogue scale. Figure is based on descriptive summary of mean and SEM (standard error of the mean). Least-squares mean differences, CIs, and p-values come from a mixed-effects model with repeated measures (MMRM). Data after rescue medication use is not included. The combined PHVS416 result is based on post-hoc analysis using a similar MMRM with all three active doses combined vs placebo

PHARVARIS ©2024

Deucrictibant IR significantly shortened time to onset of symptom relief (30% reduction in VAS-3)



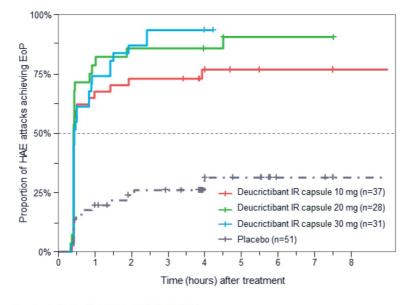
Median time in hours (95% CI)				
Placebo	8.0 (7.6, 46.9)			
PHVS416 10 mg	2.1 (1.5, 2.9)	p < 0.0001 ⁺		
PHVS416 20 mg	2.7 (1.9, 3.5)	p = 0.0021		
PHVS416 30 mg	2.5 (1.9, 3.8)	p < 0.0001		
Combined PHVS416	2.4 (2.0, 2.9)			

VAS assessed every 30 minutes up to 4 hours post-treatment, then at 5, 6, 8, 24, 48 hours

Nominal p-value; N = The number of attacks in the mITT Analysis Set. Median time based on Kaplan-Meier estimates. p-values based on a marginal Cox proportional hazards model. The combined PHVS416 results are based on post-hoc analyses to provide a reference of the result by pooling all three active doses.

PHARVARIS ©2024

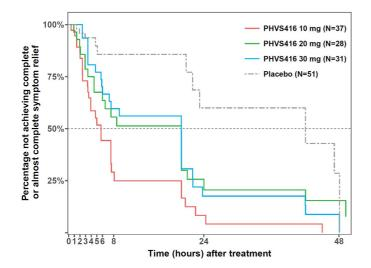
In a post-hoc analysis, patients on deucrictibant achieved end of progression by VAS-3 within 25 to 26 min



Source: Riedl et al., ACAAI 2023; https://ir.pharvaris.com/static-files/0bae214b-7ff8-49ec-8340-1bb60a5935b5

PHARVARIS ©2024

Deucrictibant IR significantly reduced time to almost complete or complete symptom relief (all individual VAS ≤10)



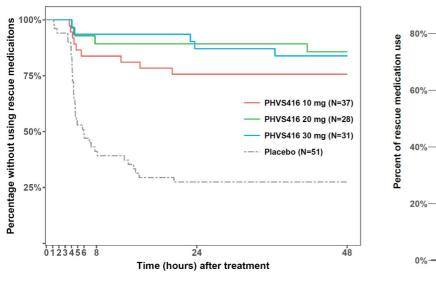
Median time in hours (95% CI)				
Placebo	42.0 (22.0, 48.1)			
Deucrictibant IR 10 mg	5.8 (3.6, 7.5)	p < 0.0001 ⁺		
Deucrictibant IR 20 mg	20.0 (4.5, 20.0)	p = 0.0127		
Deucrictibant IR 30 mg	20.0 (6.0, 20.1)	p = 0.0001		
Combined Deucrictibant IR	7.5 (5.9, 20.0)			

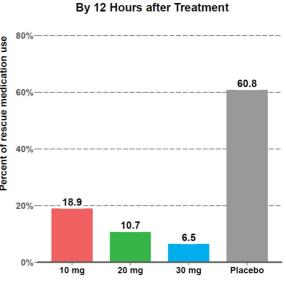
VAS assessed every 30 minutes up to 4 hours post-treatment, then at 5, 6, 8, 24, 48 hours

tNominal p-value; N = The number of attacks in the mITT Analysis Set. Median time based on Kaplan-Meier estimates. p-values based on a marginal Cox proportional hazards model. The combined PHVS416 results are based on post-hoc analyses to provide a reference of the result by pooling all three active doses.

PHARVAR'S

Patients treating with deucrictibant IR used substantially less rescue medication





N = The number of attacks in the mITT Analysis Set

PHARVAR'S

Deucrictibant IR was well tolerated at all doses

- No treatment-related SAEs or AEs of severe severity
- No AEs leading to treatment discontinuation
- No treatment-related AEs of laboratory parameters, vital signs, or ECG parameters
- Few treatment-related AEs reported within 48 h after administration of study drug

	Part I (Non-Attack)		Part II (Attack 1,2,3)				
	10 mg N=23	20 mg N=24	30 mg N=25	Placebo N=53	10 mg N=38	20 mg N=29	30 mg N=36
Subjects (Part I) or Attacks (Part II) with any treatment related AEs	1 (4.3%)	1 (4.2%)		1 (1.9%)			1 (2.8%)
Headache	-	1 (4.2%)	-	-	-	-	-
Nausea	1 (4.3%)	-	-	-		-	1 (2.8%)
Vomiting	-	-	-	-	-	-	1 (2.8%)
Fatigue	-	-	-	-	-	-	1 (2.8%)
Blister	-	-	-	1 (1.9%)	-	-	-

26

N= The number of subjects (Part I) and number of attacks (Part II) in the Safety Analysis Set. The Safety Analysis Set includes all randomized patients who received any dose of study drug. Treatment-related AEs within 48 h post-treatment are included

PHARVARIS ©2024

Both doctors and patients consider an oral acute therapy would increase likelihood that patients would treat more attacks, earlier

	R Doctor	'S (n=100)	Patients (n=103)		
	Would treat MORE attacks	Would treat attacks EARLIER	Would treat MORE attacks	Would treat attacks EARLIER	
Mean /10	7.9	8.1	7.6	7.7	
Ratings 8-10 (10=extremely likely) Ratings 6-7 Ratings 4-5	70%	73%	60%	67%	
Ratings 1-3 (1=not at all likely)	23%	23% ₹%	17% 12% 12%	11% 10% 13%	

Source: Proprietary Pharvaris research, 2022 (representative sample of patients, n = 103, and doctors, n = 100)

PHARVARIS ©2024


We have renamed VAS to AMRA, reflecting its evolution from a paper-based to electronic attack assessment

What is a **V**isual **A**nalogue **S**cale (VAS)?

- Simple, reproducible, paper-based tool to allow patient self-assessment of symptom severity
- Analog scale with an 'X' hand-marked to reflect severity of attack

2008-2011 Jerini-Shire

©2024



Why do we need change?

- Addressing user experience to leverage technology and accuracy of data collection¹
- HAE ODT trials require frequent assessments to be recorded by participants; a digital tool is an accessible method for timely data input



How has Pharvaris evolved the VAS to a contemporary electronic standard?

- Electronic Clinical Outcome Assessment (eCOA)
- Presents the numeric scale vertically (e.g from 'Worst possible' = 100 to 'No symptom' = 0)
- Participants can see in real time the exact score (between 0 and 100) selected
- Performed at home



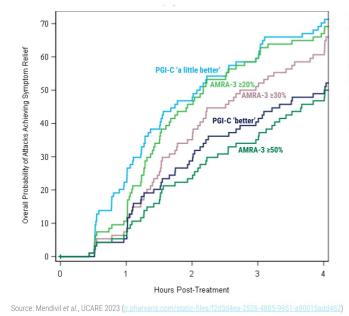


A numeric rating scale requires a self- explanatory name

^s Angioedema symptom Rating scAle (AMRA)

¹ CDER. Patient-Focused Drug Development: Selecting, Developing, or Modifying Fit-for Purpose Clinical Outcome Assessments. FDA. June 2022. Accessed December 18, 2023. <u>https://www.fda.gov/media/159500/downloa</u>

In a real-world study using standard-of-care therapy, similar median time to symptom relief for AMRA-3 ≥20% and PGI-C 'a little better'



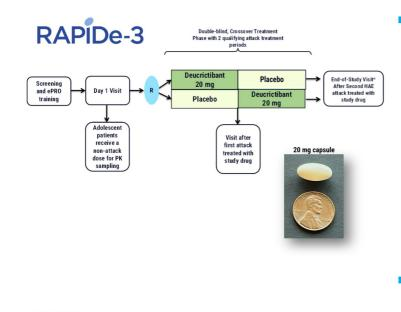
PRO instrument	Events (n)	Median time to, h (95% CI)
PGI-C "a little better"	90	2.147 (1.518, 3.017)
AMRA-3 20% reduction from pre-treatment	89	2.191 (1.655, 3.035)
AMRA-3 30% reduction from pre-treatment	89	2.990 (2.123, 4.011)
PGI-C "better"	92	3.925 (2.969, 5.055)
PGI-S 1-level reduction	91	4.012 (3.015, 5.026)
AMRA-3 50% reduction from pre-treatment	88	4.354 (3.256, 6.093)

Similar median time to symptom relief using AMRA-3 ≥20% reduction from pre-treatment and PGI-C "a little better" on two consecutive timepoints

PHARVARIS

©2024

HAE RAPIDe-3 study: A global Phase 3 study of on-demand treatment of angioedema attacks in patients with HAE-1/2



Endpoints

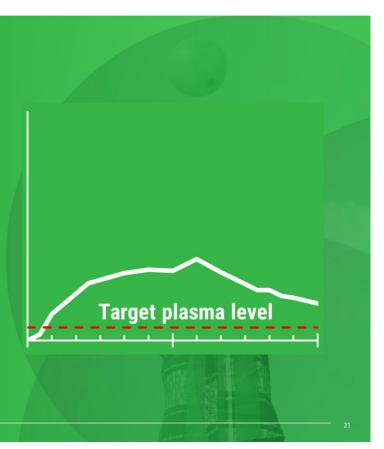
- Onset of symptom relief
 - Patient Global Impression of Change (PGI-C) rating of at least "a little better" for two consecutive timepoints within 12 hours post-treatment
- Secondary
 - Time to end of progression of attack symptoms, substantial symptom relief, and symptom resolution
 - PGI-C, Patient Global Impression of Severity (PGI-S), Angioedema syMptom Rating scAle (AMRA)
 - Use of rescue medication
- Incidence of treatment-emergent adverse events

30

Rollover to open-label extension

Long Term Prophylaxis

Deucrictibant extended-release tablets (PHVS719)



PHARVARIS

People living with HAE are seeking highly effective, well-tolerated and less burdensome prophylactic therapies



Injectable-like efficacy



Well-tolerated



Easy, painless administration

32

An effective oral bradykinin B2 receptor antagonist has the potential to deliver on their hopes

Proprietary Pharvaris research, 2022 (representative sample of patients, n = 103, and doctors, n = 100)

PHARVARIS -

CHAPTER-1, a Phase 2 prophylactic study of deucrictibant in HAE

Primary endpoint met: 84.5% (p=0.0008) reduction in monthly attack rate versus placebo*

- 92.3% reduction in occurrence of moderate and severe attacks*
- 92.6% reduction in occurrence of attacks treated with on-demand medication*
- Clinically meaningful results across primary, secondary, and health-related quality of life endpoints
- Deucrictibant well-tolerated at both doses

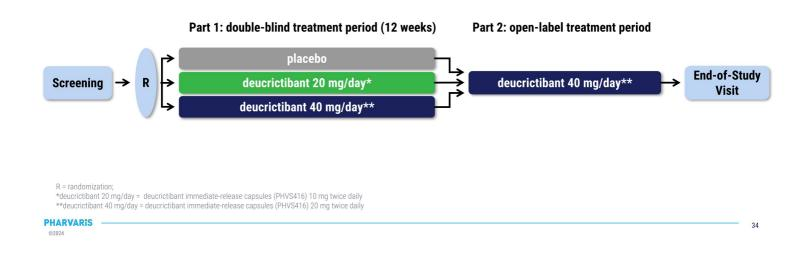
*40 mg/day deucrictibant treatment group; %reduction in monthly attack rate is based on a Poisson regression model

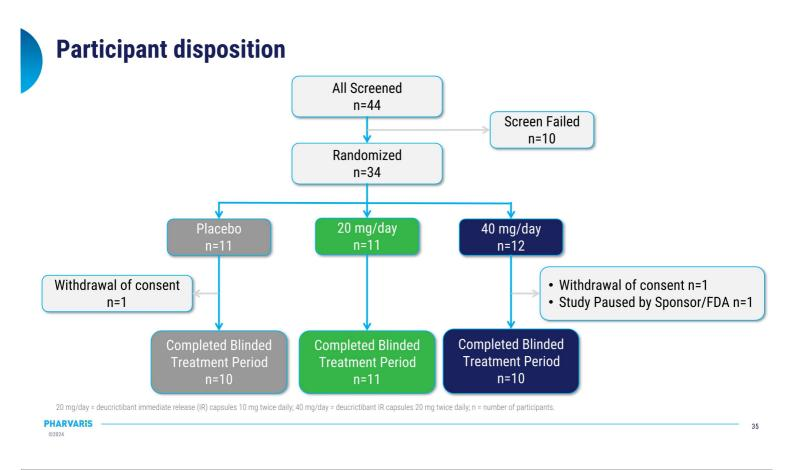
Note: all attacks reported herein are investigator-confirmed; attack rate is number of attacks per month of exposure, also referred to as time-normalized number of attacks; all statistical analyses comparing deucrictibant and placebo are made without adjustment for multiplicity.

CHAPTER-1 study design

Double-blind, placebo-controlled Phase 2 study evaluating deucrictibant for long-term prophylaxis in HAE-1/2

34 participants enrolled in North America and Europe





Balanced demographics and baseline characteristics

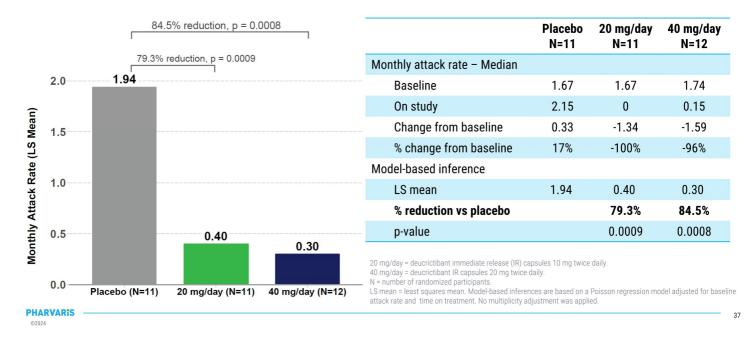
	Placebo N=11	20 mg/day N=11	40 mg/day N=12	All N=34
Age in years – Mean	41.4	38.4	40.8	40.2
Sex: M/F – n	3/8	6/5	4/8	13/21
Race: White – n (%)	11 (100)	11 (100)	12 (100)	34 (100)
BMI (kg/m2) – Mean	26.7	29.5	25.4	27.1
HAE Type – n				
Туре 1	10	9	12	31
Туре 2	1	2	0	3
Baseline HAE attack rate per month				
Mean	1.9	2.1	2.5	2.2
Median (Min, Max)	1.7 (0.7, 3.7)	1.7 (1.0, 5.3)	1.7 (1.0, 6.7)	1.7(0.7, 6.7)
Randomized baseline HAE attack rate categories – n (%)				
1 to < 2 attacks per 4 weeks	6 (54.5)	7 (63.6)	7 (58.3)	20 (58.8)
2 to < 3 attacks per 4 weeks	3 (27.3)	1 (9.1)	1 (8.3)	5 (14.7)
≥ 3 attacks per 4 weeks	2 (18.2)	3 (27.3)	4 (33.3)	9 (26.5)

20 mg/day = deucrictibant immediate release (IR) capsules 10 mg twice daily. 40 mg/day = deucrictibant IR capsules 20 mg twice daily. N = number of randomized participants.

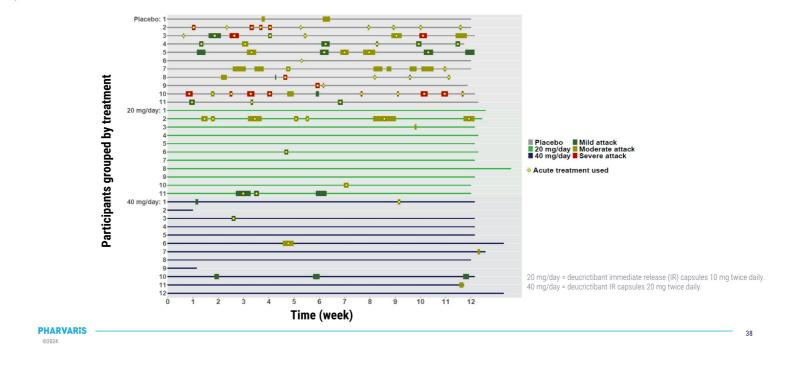
PHARVARIS ©2024

Primary endpoint met: deucrictibant significantly reduced attack rate

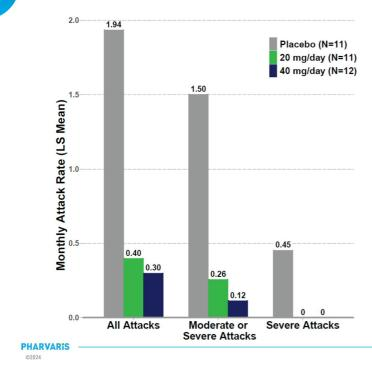
Monthly attack rate measured as time-normalized number of investigator confirmed HAE attacks



Significant attack reduction and no severe attacks with deucrictibant



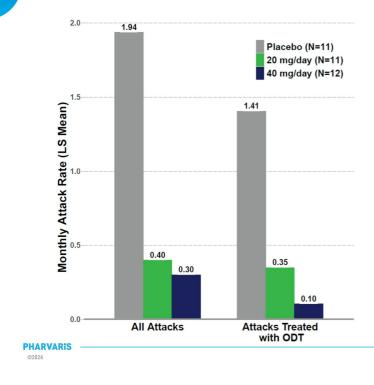
92.3% reduction in moderate or severe attacks at 40 mg/day dose



	Placebo N=11	20 mg/day N=11	40 mg/day N=12
Monthly attack rate of mode or severe attacks	rate		
LS mean	1.50	0.26	0.12
% reduction vs placebo		82.8%	92.3%
Nominal p-value		0.0066	0.0067

20 mg/day = deucrictibant immediate release (IR) capsules 10 mg twice daily. 40 mg/day = deucrictibant IR capsules 20 mg twice daily. N = number of randomized participants. LS mean = least squares mean. Monthly attack rates are based on a Poisson regression model adjusted for baseline attack rate and time on treatment. No multiplicity adjustment was applied.

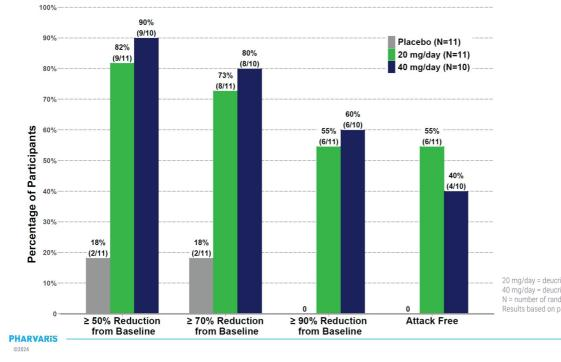
92.6% reduction in attacks treated with ODT at 40 mg/day dose



	Placebo N=11	20 mg/day N=11	40 mg/day N=12
Monthly attack rate of attacks treated with ODT			
LS mean	1.41	0.35	0.10
% reduction vs placebo		75.1%	92.6%
Nominal p-value		0.0074	0.0040

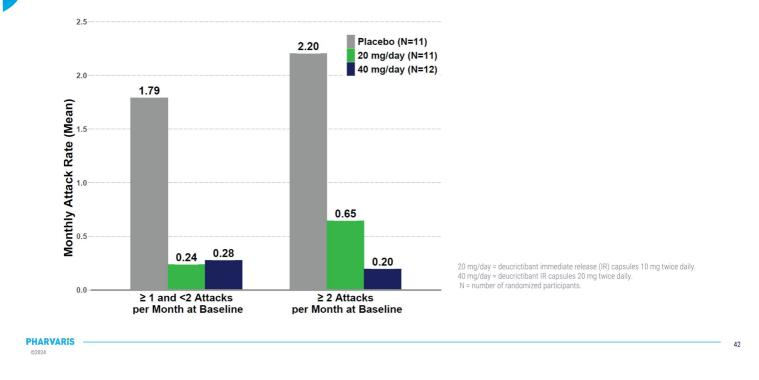
ODT = on-demand treatment (icatibant, C1-inhibitor (C1-INH)) 20 mg/day = deucrictibant immediate release (IR) capsules 10 mg twice daily; 40 mg/day = deucrictibant IR capsules 20 mg twice daily. N = number of randomized participants. LS mean = least squares mean. Monthly attack rates are based on a Poisson regression model adjusted for baseline attack rate and time on treatment. No multiplicity adjustment was applied.

Substantial reduction of attack rate from baseline

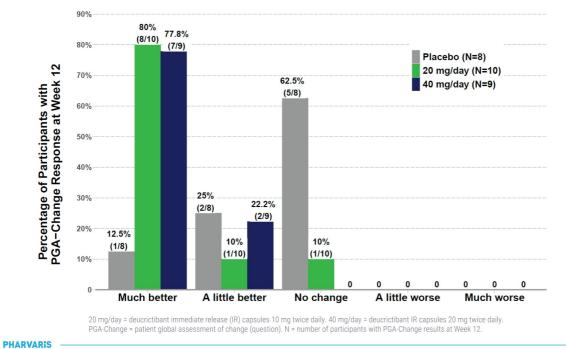


20 mg/day = deucrictibant immediate release (IR) capsules 10 mg twice daily. 40 mg/day = deucrictibant IR capsules 20 mg twice daily. N = number of randomized participants. Results based on participants with at least 4 weeks of treatment.

Consistent efficacy regardless of baseline attack rate

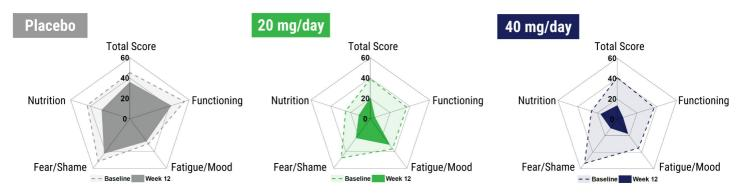


All 40 mg/day participants reported an improvement in PGA-Change



©2024

AE-QoL: improvement in health-related quality of life



AE-QoL Total Score		Placebo	20 mg/day	40 mg/day
Baseline	Ν	11	10	12
	Mean	45.3	39.1	41.1
	Median (Q1, Q3)	42.6 (29.4, 57.4)	37.5 (16.2, 55.9)	40.4 (31.6, 49.3)
Week 12	N'	8	10	10
	Mean	35.7	20.2	13.2
	Median (Q1, Q3)	37.5 (19.1, 49.3)	18.4 (7.4, 33.8)	12.5 (10.3, 17.7)

20 mg/day = deucrictibant immediate release (IR) capsules 20 mg per day. 40 mg/day = deucrictibant IR capsules 40 mg per day. AE-QoL = angioedema quality of life (questionnaire). N = number of randomized participants with AE-QoL data at baseline. N' = number of participants with AE-QoL data at Week 12.

PHARVARIS ©2024

Deucrictibant well-tolerated at both doses

	Placebo (N=11)			g/day :11)		g/day :12)
	Subjects n (%)	Number of events	Subjects n (%)	Number of events	Subjects n (%)	Number of events
TEAEs	7 (63.6)	16	6 (54.5)	11	7 (58.3)	12
Treatment related TEAEs	1 (9.1)	1	2 (18.2)	2	1 (8.3)	1
Serious TEAEs	0	0	0	0	0	0
Treatment related Serious TEAEs	0	0	0	0	0	0
TEAEs leading to study drug discontinuation	0	0	0	0	0	0
TEAEs leading to withdrawal from study	0	0	0	0	0	0
TEAEs leading to death	0	0	0	0	0	0

20 mg/day = deucrictibant immediate release (IR) capsules 10 mg twice daily. 40 mg/day = deucrictibant IR capsules 20 mg twice daily. N = number of participants randomized and dosed. n = number of participants having a treatment emergent adverse event. TEAE = treatment-emergent adverse event, defined as adverse events that occur after the first administration of blinded study treatment.

PHARVARIS

©2024

All treatment-related adverse events were mild

System Organ Class Preferred Term	Placebo (N=11)	20 mg/day (N=11)	40 mg/day (N=12)
Participants with at least one treatment-related TEAE	1 (9.1%)	2 (18.2%)	1 (8.3%)
Gastrointestinal disorders	0	1 (9.1%)	0
Nausea	0	1 (9.1%)	0
Investigations	0	0	1 (8.3%)
Gamma-glutamyltransferase increased	0	0	1 (8.3%)
Nervous system disorders	1 (9.1%)	1 (9.1%)	0
Dizziness postural	0	1 (9.1%)	0
Headache	1 (9.1%)	0	0

46

20 mg/day = deucrictibant immediate release (IR) capsules 10 mg twice daily. 40 mg/day = deucrictibant IR capsules 20 mg twice daily. N = number of participants randomized and dosed. TEAE = treatment-emergent adverse event, defined as adverse events that occur after the first administration of blinded study treatment.

PHARVARIS ©2024

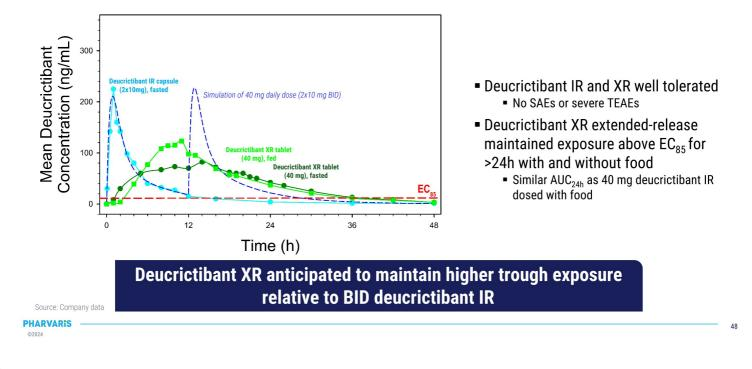
Main efficacy results

	Placebo N=11	20 mg/day N=11	40 mg/day N=12
Monthly attack rate – LS Mean (95% CI)*			
All attacks (primary endpoint)	1.94 (1.31, 2.87)	0.40 (0.17, 0.92)	0.30 (0.11, 0.82)
% reduction vs placebo, p-value		79.3%, p=0.0009	84.5%, p=0.0008
Moderate or severe attacks	1.50 (0.91, 2.50)	0.26 (0.08, 0.81)	0.12 (0.02, 0.67)
Attacks treated with on-demand medication	1.41 (0.88, 2.24)	0.35 (0.14, 0.85)	0.10 (0.02, 0.57)
Achieving threshold reduction of attack rate from baseline**			
>=50% reduction	2/11 (18%)	9/11 (82%)	9/10 (90%)
>=70% reduction	2/11 (18%)	8/11 (73%)	8/10 (80%)
>=90% reduction	0	6/11 (55%)	6/10 (60%)
Attack free during treatment period	0	6 /11(55%)	4/10 (40%)

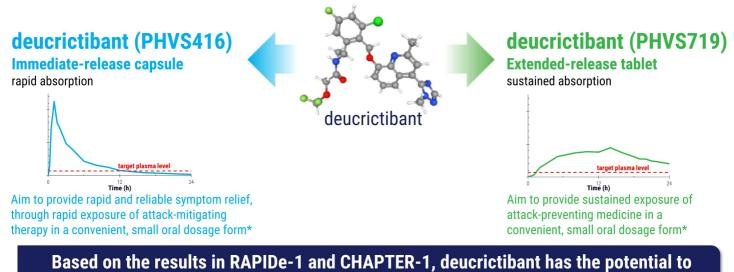
20 mg/day = deucrictibant immediate release (IR) capsules 10 mg twice daily; 40 mg/day = deucrictibant IR capsules 20 mg twice daily. N = number of randomized participants. LS mean = least squares mean. Cl = confidence interval. *Results of monthly attack rates are based on Poisson regressions adjusted for baseline attack rate and time on treatment. No multiplicity adjustment was applied. Nominal p-value < 0.01 for all secondary endpoints included in this section comparing deucrictibant with placebo. **Participants with <4 weeks of treatment (2 participants on 40 mg/day) were not included in the summaries of proportions achieving threshold reduction of attack rate from baseline. Nominal p-value < 0.05 for all secondary endpoints included in this section comparing deucrictibant with placebo.

PHARVARIS ©2024

As seen in a single-dose Phase 1 PK study, deucrictibant XR demonstrates QD potential: Phase 3 dosage form



Our strategy: Manage HAE with two oral products that utilize the same active ingredient for on-demand and prophylactic treatment



become the preferred option to treat and prevent HAE attacks

*Aspirational; to be confirmed with clinical data

PHARVARIS ©2024

Focused on unmet need in the treatment of hereditary angioedema (HAE) and other bradykinin-mediated diseases

Competitive product profile

- Deep expertise in bradykinin/B2 receptor biology and chemistry
- Orally available, small molecule targeting the validated bradykinin B2 receptor pathway
- Positive top-line Phase 2 data in HAE:
 - RAPIDe-1 study for on-demand treatment meets all primary and key secondary endpoints
 - RAPIDe-3 Phase 3 study to initiate within 1H24
 - CHAPTER-1 study in prophylaxis meets primary endpoint and showed clinically meaningful improvements for secondary endpoints
 - Preparing for initiation of CHAPTER-3 Phase 3 study



Large market opportunity

- Large global HAE market:
 \$2 billion with predicted 15% CAGR
- Potential portfolio expansion into other BK-mediated angioedema and diseases through B2-receptor pathway expertise

Strong fundamentals

- World-wide operations: the Netherlands, U.S., and Switzerland (headquarters)
- Strong financial position, cash runway at least two years:
 - €390M cash as of Dec 31, 2023
- Experienced management team with successful track record in HAE drug design and development
- Strong IP on novel lead and backup series
 - Primary CoM granted in multiple territories, initial term to 2038

50

FDA orphan drug designation

PHARVARis

www.pharvaris.com

NASDAQ: PHVS

©2024

Aspiring to free people from HAE or other bradykinin-mediated diseases



Appendix

Additional RAPIDe-1 top-line clinical data

PHARVARIS ©2024

RAPIDe-1: Primary, key secondary and other endpoints

Primary Endpoint

Change in VAS-3 score from pre-treatment to 4h post-treatment

Key Secondary Endpoints

- Time to onset of symptom relief (VAS-3; ≥30% reduction from the pre-treatment score)
- Time to a \geq 50% reduction in VAS-3 score from the pre-treatment score
- Time to almost complete and complete symptom relief (VAS; all 3 items ≤10)
- Change of MSCS (mean symptom complex severity) score from pre-treatment to 4h post-treatment

53

TOS (treatment outcome score) at 4h post-treatment

Other Endpoints Included in the top-line Outputs

- Proportion of study-drug-treated attacks requiring the use of HAE rescue medication
- Time to the first use of HAE rescue medication
- Safety and PK assessments

PHARVARIS ©2024

Results summary of primary efficacy endpoint

	Placebo N=51	PHVS416 10 mg N=37	PHVS416 20 mg N=28	PHVS416 30 mg N=31	Combined PHVS416* N=96
Mean VAS-3 at pre-treatment Change in VAS-3 at 4 hours least-squares mean	27.76	26.16	25.46	29.73	27.11
difference: PHVS416 - Placebo		-16.75	-15.02	-16.28	-16.08
p-value		<0.0001 ⁺	<0.0001	<0.0001	

[†]nominal p-value; N = The number of attacks included in the mITT Analysis Set

p-values for PHVS416 20mg and PHVS416 30mg are based on statistical tests in the pre-specified multiple comparison procedure, other p-values are nominal least-squares = Least squares. The least-squares mean differences and p-values are based on mixed-effects model for repeated measures

*The combined PHVS416 results are based on post-hoc analyses to provide a reference of the result by pooling all three active doses

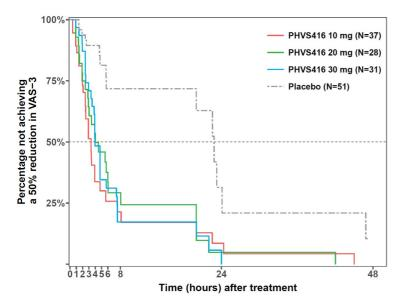
Results summary of key secondary efficacy endpoints

	Placebo N=51	PHVS416 10 mg N=37	PHVS416 20 mg N=28	PHVS416 30 mg N=31	Combined PHVS416* N=96
Time to onset of symptom relief by VAS-3 30% reduction ^a					
Median time in hours (95% CI)	8.0 (7.6, 46.9)	2.1 (1.5, 2.9)	2.7 (1.9, 3.5)	2.5 (1.9, 3.8)	2.4 (2.0, 2.9)
Hazard ratio		3.81	3.08	3.61	
p-value		<0.0001 ⁺	0.0021	<0.0001	
Time to VAS-3 50% reduction ^a					
Median time in hours (95% CI)	22.8 (20.0, 24.1)	3.3 (2.4, 3.9)	4.0 (2.9, 6.0)	4.0 (3.3, 5.8)	3.9 (3.0, 4.8)
Hazard ratio		4.55	3.65	3.87	
p-value		<0.0001 ⁺	0.0003	<0.0001	
Time to almost complete or complete symptom relief by VAS	S ^a				
Median time in hours (95% CI)	42 (22.0, 48.1)	5.8 (3.6, 7.5)	20 (4.5, 20.0)	20 (6.0, 20.1)	7.5 (5.9, 20.0)
Hazard ratio		5.09	2.25	2.65	
p-value		<0.0001 ⁺	0.0127	0.0001	
Change in MSCS score at 4 hours ^b					
least-squares mean difference: PHVS416 - Placebo		-0.79	-0.61	-0.39	-0.61
p-value		<0.0001 ⁺	0.0008	0.0291	
TOS at 4 hours ^b					
least-squares mean difference: PHVS416 - Placebo		64.13	62.69	71.06	66.05
p-value		<0.0001 ⁺	<0.0001	<0.0001	

¹nominal p-value; N = The number of attacks included in the mITT Analysis Set p-values for PHVS416 20mg and PHVS416 30mg are based on statistical tests in the pre-specified multiple comparison procedure, other p-values are nominal ^aHazard ratios and p-values are based on marginal Cox proportional hazards models ^bp-values are based on mixed-effects models for repeated measures *The combined PHVS416 results are based on post-hoc analyses to provide a reference of the result by pooling all three active doses

PHARVARIS ©2024

PHVS416 significantly reduced time to 50% reduction in VAS-3



Median time in hours (95% CI)						
Placebo	22.8 (20.0, 24.1)					
PHVS416 10 mg	3.3 (2.4, 3.9)	p < 0.0001 ⁺				
PHVS416 20 mg	4.0 (2.9, 6.0)	p = 0.0003				
PHVS416 30 mg	4.0 (3.3, 5.8)	p < 0.0001				
Combined PHVS416	3.9 (3.0, 4.8)					

†Nominal p-value; VAS assessed every 30 minutes up to 4 hours post-treatment, then at 5, 6, 8, 24, 48 hours; N = The number of attacks in the mITT Analysis Set. Median time based on Kaplan-Meier estimates. p-values based on a marginal Cox proportional hazards model. The combined PHVS416 results are based on post-hoc analyses to provide a reference of the result by pooling all three active doses.

PHARVARIS

MSCS and TOS: definitions

- Validated patient-reported outcome measures to comprehensively capture symptom severity and change of HAE attacks
- MSCS (Mean Symptom Complex Severity) score is a point-in-time measure of symptom severity:
 - Patients rated the severity of each affected symptom on a categorical scale (0 = normal, 1 = mild, 2 = moderate, 3 = severe)
 - Calculated as average score from all affected anatomic sites of attack (symptom complexes or SC) pretreatment
 - · Decrease in MSCS score reflects improvement in symptom severity
- TOS (Treatment Outcome Score) is a measure of symptom response to treatment:
 - Patient assessment of response for each affected SC recorded on categorical scale (significant improvement [100], improvement [50], same [0], worsening [-50], significant worsening [-100])
 - Calculated as weighted average of the response at all SC using pre-treatment severity as the weight

57

• TOS value >0 reflects improvement in symptoms from pre-treatment

Greater improvement in MSCS and TOS with PHVS416 than placebo

	Placebo	PHVS416 10 mg	PHVS416 20 mg	PHVS416 30 mg	Combined PHVS416
Change in MSCS score at 4 hours					
n	40	32	26	27	85
least-squares mean (95% Cl)	-0.29 (-0.51, -0.08)	-1.08 (-1.33, -0.83)	-0.91 (-1.19, -0.62)	-0.68 (-0.95, -0.40)	-0.90 (-1.06, -0.75)
Difference (PHVS416 – Placebo, LSMD) p-value		-0.79 <0.0001 ⁺	-0.61 0.0008	-0.39 0.0291	-0.61
TOS at 4 hours					
n	40	32	25	28	85
least-squares mean (95% Cl)	-3.62 (-19.68, 12.45)	60.52 (41.74, 79.29)	59.08 (37.58, 80.57)	67.44 (47.15, 87.74)	62.57 (50.95, 74.19)
Difference (PHVS416 – Placebo, LSMD) p-value		64.13 <0.0001 ⁺	62.69 <0.0001	71.06 <0.0001	66.05

tNominal p-value; MSCS = Mean Symptom Complex Severity, TOS = Treatment Outcome Score, CI = confidence interval, LSMD = least-squares mean difference; least-squares mean, LSMD, CIs, and p-values for MSCS change from pre-treatment/TOS come from mixed-effect models with repeated measures (MMRM). Data after rescue medication use is not included. The combined PHVS416 result is based on post-hoc analysis using similar MMRM with all three active doses combined vs placebo

PHARVAR'S

Time to symptom relief by TOS PRO demonstrated consistent efficacy at all doses

	Placebo	PHVS416 10 mg	PHVS416 20 mg	PHVS416 30 mg	Combined PHVS416
Number of attacks	49	36	28	29	93
Attacks achieving <u>"a little better"</u> for all SCs at two consecutive time points - n (%)*	18 (36.7%)	32 (88.9%)	25 (89.3%)	27 (93.1%)	84 (90.3%)
Median (95% CI) time by KM estimate (hours)	7.62 (3.95, NE)	1.89 (0.97, 3.97)	2.15 (1.75, 4.00)	1.98 (1.80, 3.87)	1.98 (1.88, 3.87)
Attacks achieving <u>"a lot better or resolved"</u> for all SCs at any time point – n (%)*	13 (26.5%)	30 (83.3%)	23 (82.1%)	25 (86.2%)	78 (83.9%)
Median (95% CI) time by KM estimate (hours)	23.28 (5.78, 47.17)	4.02 (3.93, 5.77)	5.93 (3.90, 8.58)	4.12 (3.92, 7.22)	5.23 (3.98, 5.78)

* Within 48 hours assessments

TOS = Treatment Outcome Score. PRO = Patient Reported Outcome. SC = Symptom Complex. KM = Kaplan-Meier. NE = Not Estimable

PHARVARIS ©2024